Part 3: Design Reviews

References:

- Teorey: Database Modeling & Design, 3rd Edition. Morgan Kaufmann, 1999, ISBN 1-55860-500-2, ca. \$32.
- Elmasri/Navathe: Fundamentals of Database Systems, 2nd Ed., Appendix A, "Alternative Diagrammatic Notations".
- Rauh/Stickel: Konzeptuelle Datenmodellierung (in German), Teubner, 1997.
- Kemper/Eickler: Datenbanksysteme (in German), Ch. 2, Oldenbourg, 1997.
- Graeme C. Simsion, Graham C. Witt: Data Modeling Essentials, 2nd Edition. Coriolis, 2001, ISBN 1-57610-872-4, 459 pages.

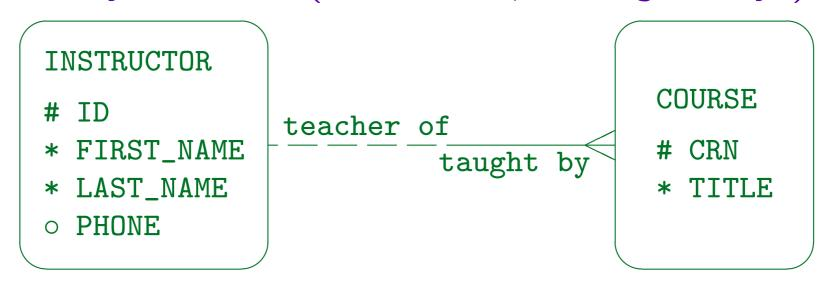
Objectives

After completing this chapter, you should be able to:

- analyze given ER-diagrams for errors.
- check given ER-diagrams for equivalence.
- compare given ER-diagrams, describe advantages and disadvantages, develop questions about the domain of discourse that help to decide between them.

Keys (1)

- Three designers get into a discussion about the right key(s) for instructors.
- Designer A proposes to use an artificial number to identify instructor (attribute ID, "surrogate key"):



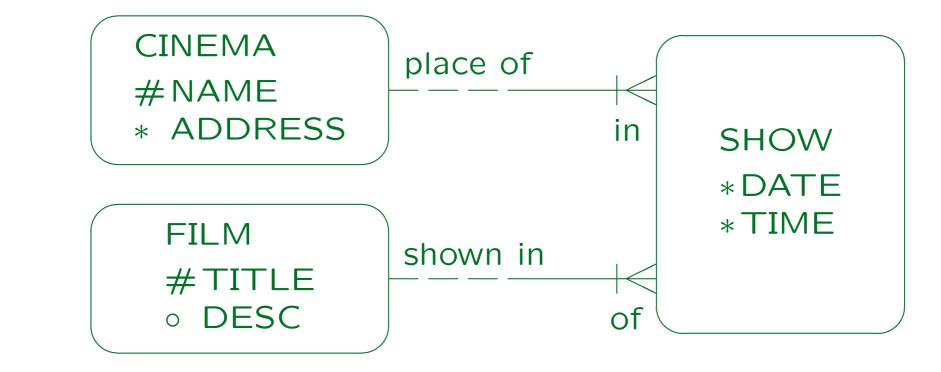
Stefan Brass: Datenbanken II A

Keys (2)

- Designer B agrees in principle, but proposes to declare in addition "FIRST_NAME" and "LAST_NAME" as alternate key.
- Designer C wants to go even further and remove the artificial ID, and use FIRST_NAME and LAST_NAME together as primary key.
- How would your evaluation of the solutions change if we have to find keys for students, not instructors (e.g. "student is enrolled in program of study")?

Keys (3)

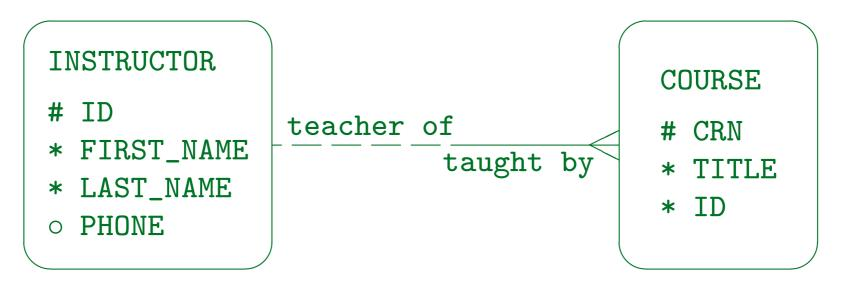
 Do you see any problem with this model for the cinema program in a city? The same cinema can show the same film several times.



Stefan Brass: Datenbanken II A

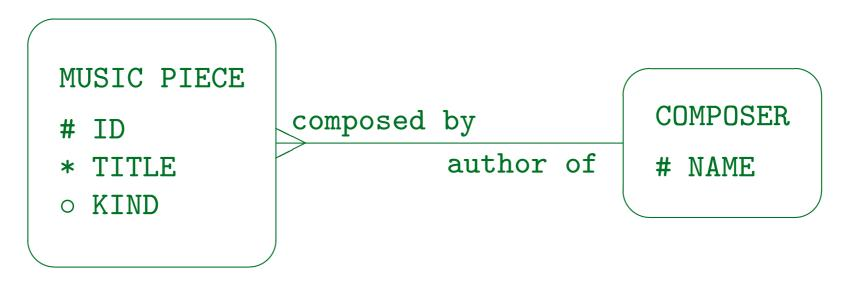
Explicit Foreign Keys

 Coming back to the "instructor teaches course" example, designer D says that it is necessary to put the instructor ID into the course entity type:



Attribute vs. Entity (1)

 In order to store information about music pieces and their composers, designer A comes up with the following schema:



Stefan Brass: Datenbanken II A

Attribute vs. Entity (2)

 Designer B says that it would be easier to put the composer name as an attribute into the music piece entity type:

MUSIC PIECE

ID

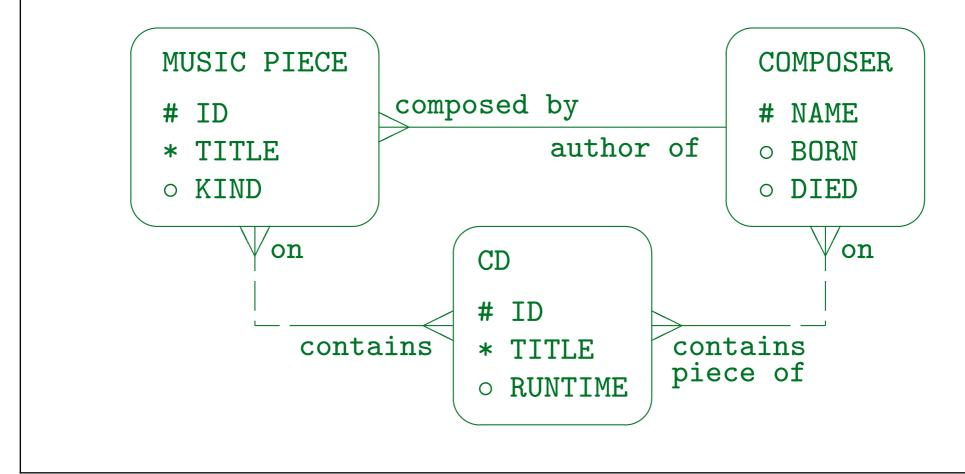
* TITLE

* COMPOSER

o KIND

Cyclic Relationships

• This schema contains also information about CDs:



Stefan Brass: Datenbanken II A

A Small Data Dictionary (1)

- A simple data dictionary of an RDBMS has to be modelled. It must be able to answer at least the following questions:
 - Which tables exist?
 - What are the columns of a given table?
 - What is the data type of a column in a table?
 - ♦ Is a column in a table optional?
 - I.e. does it accept null values?
- Different tables can have columns with the same name (with possibly different types/optionality).

A Small Data Dictionary (2)

 Designer A proposes to use an entity type for tables and a weak entity type for columns:

TABLE #TAB_NAME composed of

contained in

COLUMN

#COL_NAME

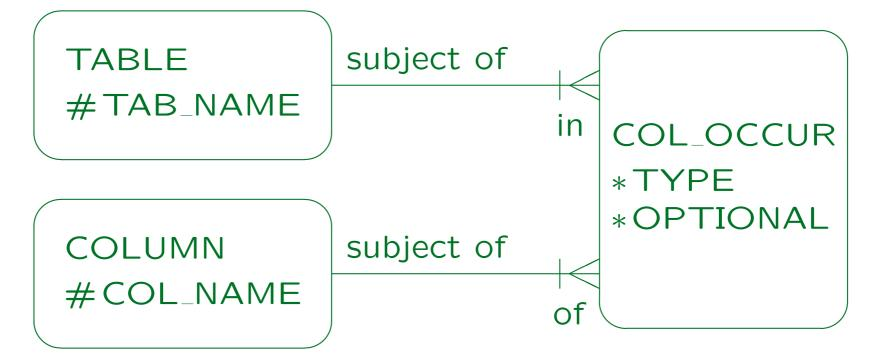
* TYPE

OPTIONAL

The attribute "OPTIONAL" is constrained to permit only values "Y" and "N".

A Small Data Dictionary (3)

 Designer B uses an association entity (he wanted a many-to-many relationship with attributes):



Stefan Brass: Datenbanken II A

A Small Data Dictionary (4)

 Designer C uses a many-to-many relationship and no weak entity:

TABLE composed of #COL_NAME * TYPE contained in *OPTIONAL

A Small Data Dictionary (5)

• The solution of Designer D is similar to the first one, but he stores the number of columns of a table and also uses a subtype for the optional columns:

TABLE
#TAB_NAME
* NUM_COLS

composed of

contained in

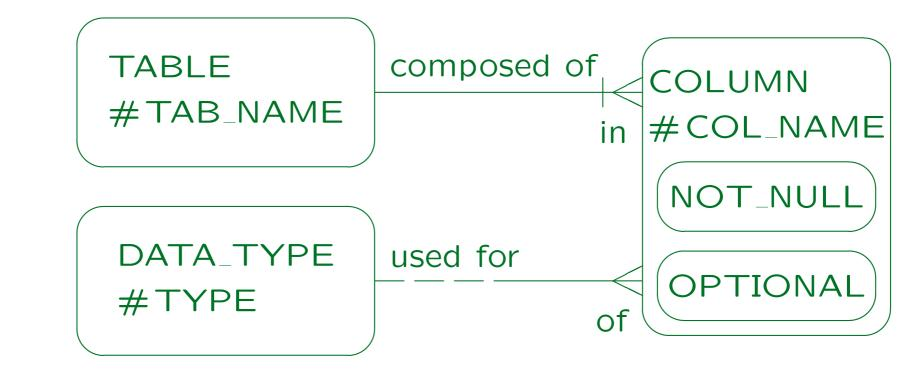
COLUMN #COL_NAME

* TYPE

OPTIONAL

A Small Data Dictionary (6)

• Designer E models the type as an entity:



Stefan Brass: Datenbanken II A

A Small Data Dictionary (7)

• Designer F models columns as a subtype of tables:

TABLE #TAB_NAME

COLUMN
#COL_NAME
* TYPE
* OPTIONAL

Vitamin Contents (1)

- The task is to store the calories and vitamin contents (per 100g) for various foods.
- Designer A chooses a single entity type:

```
FOOD
#ID
* Name
• Calories
• VitA
• VitB1
:
```

Vitamin Contents (2)

• Designer B uses an entry for each vitamin:

FOOD
#ID
* NAME
* CALORIES

contains

contains

#VIT_NAME
* AMOUNT

Vitamin Contents (3)

 Designer C uses a very similar solution, however, he declares "VITAMIN" as a weak entity:

FOOD
#ID
* NAME
* CALORIES

contains
contains
#VIT_NAME
* AMOUNT

Vitamin Contents (4)

 Designer D uses again a similar solution, but he puts the "Amount" on the "Food" side:

FOOD
#ID
* NAME
• CALORIES
• AMOUNT

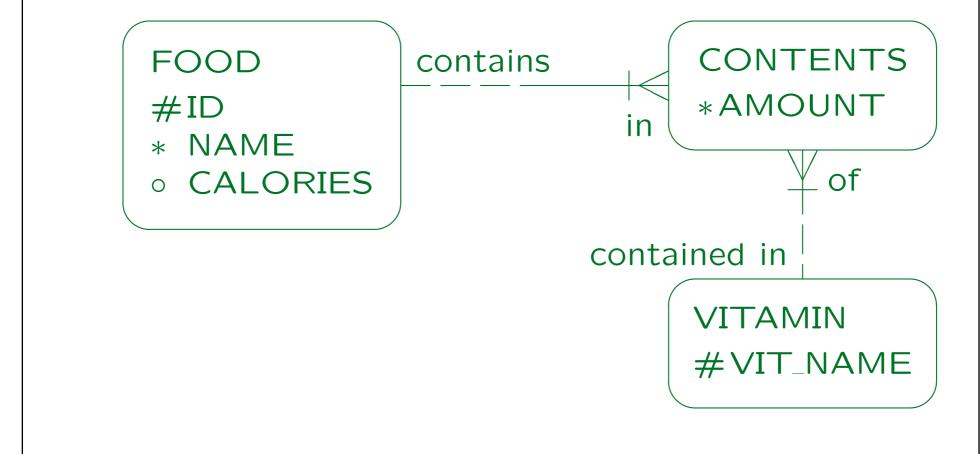
contains

vITAMIN
#VIT_NAME

contained in

Vitamin Contents (5)

• Designer E proposes a quite complicated model:



Stefan Brass: Datenbanken II A

EMail Address Book (1)

- A professor wants to store his EMail address book in a database.
- What are the relative merits of the following solutions?
- Solution A:

ABOOK_ENTRY #NAME * EMAIL

EMail Address Book (2)

Solution B:

Solution C:
 Like Solution B, but ENTRY is not a weak entity.

EMail Address Book (3)

• Solution D:

ABOOK_ENTRY #EMAIL_ADDR #EMAIL

• Solution E:

Stefan Brass: Datenbanken II A

EMail Address Book (4)

• Solution F:

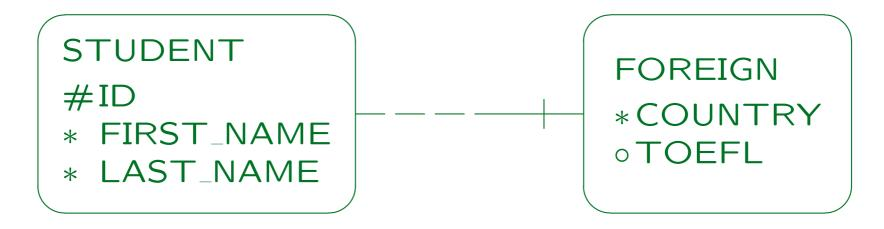
ABOOK_ENTRY # EMAIL_ADDR # EMAIL

Stefan Brass: Datenbanken II A

Student List (1)

- A university wants to store a list of their students.
- For foreign students, the country and the TOEFL score (Test of English as a Foreign Language) must be kept in addition to the normal data.

The TOEFL score might not be known when the student data are first entered.



Stefan Brass: Datenbanken II A

Student List (2)

Designer B uses a subtype for the foreign students:

```
STUDENT
```

#ID

- * FIRST_NAME
- * LAST NAME

FOREIGN

- *COUNTRY
- **OTOEFL**

Student List (3)

• Designer C uses two subtypes:

STUDENT

#ID

* FIRST_NAME

* LAST_NAME

DOMESTIC

FOREIGN

*COUNTRY

TOEFL

Student List (4)

• Designer D uses a simple entity type:

STUDENT

#ID

- * FIRST_NAME
- * LAST_NAME
- COUNTRY
- o TOEFL

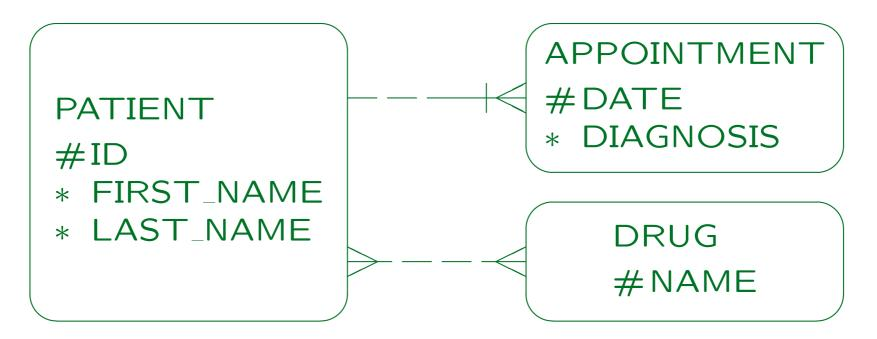
However, he adds the following constraint:

CHECK (TOEFL IS NULL OR COUNTRY IS NOT NULL)

Doctor Office

 A doctor wants to keep data about his patients, their appointments, and the prescribed drugs.

Historical information is important for him: When was which drug prescribed?



Stefan Brass: Datenbanken II A

File System (1)

- A file system, i.e. the Unix (or Windows) directory tree should be described by an ER-Diagram:
 - ♦ There are files and directories.
 - ♦ There is a unique ID for files and directories together.
 - Files have a name that is unique within a directory.
 - ♦ For files and directories, the timestamp of the last change must be stored.
 - ♦ For files, the type must be stored.

File System (2)

Designer A:

Stefan Brass: Datenbanken II A